#### Ultimate painting solution for your dream home

# **RADIANCE INTERIOR EMULSION**



## 

#### PRODUCT DESCRIPTION

Radiance Interior Emulsion is an Acrylic Plastic emulsion paint that is available in the widest range of mood creating shades. It dries rapidly and its washability gives the walls a bright & smooth look. Its distinctive brightness provides your wall a fresh look reducing dirt picking tendency. Based on highly durable pure acrylic binder, RIN provides a better protection for interior walls! It is characterized by excellent flow and leveling, resulting in a smooth finish.







RICH LOO



SMOOTH SHEEN



XCELLENT FLON AND LEVELING



ENVIRONMENT FRIENDLY



### PRODUCT INFORMATION

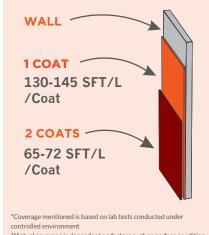
### PACK SIZES



#### **AVAILABLE SHADES**



#### **COVERAGE**



 $<sup>\</sup>hbox{$^{**}$Actual coverage is dependent on factors such as surface condition,}\\$ 

#### shade selection, application method, and application condition

#### **UNIQUE FEATURE**



#### **WASHABILITY**



# **7** SURFACE PREPARATION





All types of Concrete surface



Plasters



Hard Board



False Ceilings



Asbestos Sheets



Concrete



Surface Preparation Method After plastering allow to dry the surface at least 8-12 weeks. Moisture content should be 15% max. On dry wall apply one coat Robb. Water Based Sealer thinning with 100% water. Dry the wall at least 4-6 hrs before putty application. For smooth finish apply two coats of Robb Water Based wall putty with 6-8 hrs interval. After proper drying (24 hrs) of wall putty, rub down the surface with sandpaper to provide a sound surface for finish coat.

Berger offers a complete range of surface treatment solutions, please call 08000-123456 or visit your nearest Berger Experience Zone for more information.

## Ť⊿

### **METHOD OF APPLICATION**



Clean surfaces by sanding with emery paper



Apply one coat of 100% thinned Robb. Water Based Sealer and allow to dry for 4-6 hours



Apply two coats of Robb. Wall Putty with a 6-8 hours interval



After 24 hrs drying of Putty, sand smooth with emery paper



Apply 2 coats of Radiance Interior Emulsion as finishing coat with 6 hours interval

### H

#### **MIXING RATIOS**



For Brush - Paint: Water = 2:1 For Roller - Paint: Water = 3:1 (By volume)

# ADDITIONAL INFORMATION

- Use the thinned material within 12 hours
- Do not retain the thinned material beyond recommended time
- Do not stretch material beyond recommended coverage
- Do not apply paint at temperature below 10°C (50°F)

# RECOMMENDED UNDERCOATS









### **PRODUCT SPECIFICATION**



2000+\*

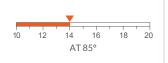
\*Currently available through Berger Color Bank











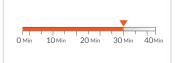












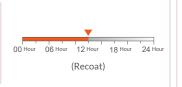






≤ 30 g/L









The above information is given to the best of our knowledge based on laboratory tests and practical experience. However, since we cannot anticipate or control the many conditions under which our products may be applied, we can only guarantee the quality of the product itself. We reserve the right to alter the given data without prior notice. Covering capacity is indicated on the basis of results obtained on a prepared smooth surface.





<sup>\*</sup>Please refer to MSDS for safety information