# **LUXURY MATTE EMULSION**





#### PRODUCT DESCRIPTION

Luxury Matte Emulsion is designed to present your wall with an exclusive finish and feather touch feel that reveals aesthetic appeal. This is a green product. The advanced binder technology with adhesion enhancer and finer-graded special pigments demonstrates the product's luxurious entreaty. A special broad spectrum non-toxic and green fungicide and biocide impart strong anti-fungal properties to this product. It has an exceptionally high scrub resistance and can be washed frequently with water or a mild solution of water and soap (not detergent) for easy maintenance.

For best results, special care should be taken to prepare an absolutely smooth and leveled surface for painting. After surface preparation, the surface should be properly sealed with the recommended cement primer to ensure proper adhesion and prevent absorption of the emulsion into the substrate.

RESISTANCE















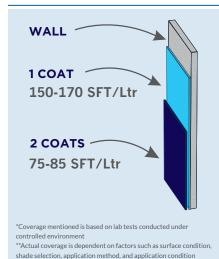


### PRODUCT INFORMATION

## **PACK SIZES**



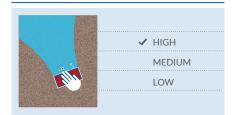
#### **COVERAGE**



#### **UNIQUE FEATURE**



#### WASHABILITY



## **SURFACE PREPARATION**





Interior **Plastered Surface** 



Cement Plaster



Concrete Blocks & Stone



Cement Sheet



**Brick Ashestos** 



For new walls: Newly plastered surfaces must be allowed to mature for a period of 3 to 4 months. Moisture content should be 15% max (equipment for measuring moisture content: Protiometer). Then treat the surface with Mr. Expert Salt Wash.

For old walls: Previously painted surface should be wire brushed and properly cleaned. Ensure that the surface is free from loose particles before paint application.

Please call 16804 or visit your nearest Berger Experience Zone for more information.

Berger offers a complete range of surface treatment solutions.



## Ţ

## **METHOD OF APPLICATION**



Clean the surface by sanding with emery paper



Apply one coat of 100% thinned Robb Water Sealer and allow to dry for 4-6 hours



Apply two coats of Robb Wall Putty with a 6-8 hours interval



Sand the surface smooth after proper drying



Apply one coat of 100% thinned Robb Water Sealer and let it dry for 4-6 hours



Apply 2 coats of Luxury Matte Emulsion as finishing coat with 4-6 hours interval

## A

### **MIXING RATIOS**



For Brush - Paint: Water = 2:1 For Roller - Paint: Water = 3:1 (By volume)

## **ADDITIONAL INFORMATION**

- Use the thinned material within 12 hours
- Do not retain the thinned material beyond recommended time
- Do not stretch material beyond recommended coverage
- Do not apply paint at temperature below 10°C (50°F)

## **RECOMMENDED UNDERCOATS**

# **SHEEN SCALE**







Egg Soft High Shell Sheen/Satin Sheen

Super Gloss Gloss

×

## PRODUCT SPECIFICATION



**COLOR** 

Brilliant White, shades from Luxury series shade card, fandeck & Color Bank special



**PIGMENTATION** 

ALUMINUM TITANIIIM MAGNESIUM DIOXIDE SILICATE SILICATE



106 108 110 104 112 ± 2 KU







**SOLVENT** 







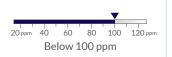








**AROMATIC** CONTENT





Special type non-plasticized dispersion latex



**HARD DRY** 

% TOTAL SOLIDS (WEIGHT)

Approx: 52

06 Hour 08 Hour 10 Hour 12 Hou

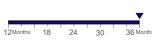
(Recoat)



TYPE OF **CURE** 

**SHELF LIFE** 

Coalescence



In sealed container kept in cool & dry place





**TINTING** 

N/A



\*Halo Methane, Chlorinated Ethane, Polynuclear Aromatics and Chlorobenzenes not detectable.

The above information is given to the best of our knowledge based on laboratory tests and practical experience. However, since we cannot anticipate or control the many conditions under which our products may be applied, we can only guarantee the quality of the product itself. We reserve the right to alter the given data without prior notice. Covering capacity is indicated on the basis of results obtained on a prepared smooth surface.





<sup>\*</sup>Please refer to MSDS for safety information